TABLE OF CONTENTS

GENERAL PULLER SETS	824-825
PROTO-EASE™ PULLER SETS	826-830
CONE PULLERS & SETS	831-833
ADJUSTABLE & STRAIGHT JAW PULLERS	834-839
PRESS-N-PULL [™] PULLERS	840-841
SLIDE HAMMER PULLERS	842-843
GEAR & BEARING SEPARATORS	844-846
STEP PLATE ADAPTERS	847
ONE PIECE JAW PULLERS	848-850
PULLER ACCESSORIES	851-856



6 TON GENERAL PULLER SET

Product #: J4290B

[•] Makes over 20 of the most often used pullers: Internal, External, Slide Hammer, Rear Axle, Harmonic Balancer, etc.

Contents	Description	QTY
J4260R	T-Handle Slide Rod, 24" Long	1
J4260H	2-1/2 lbs Slide Hammer	1
J4250N	Reversible Adjusting Nut	1
J4250B	Two Jaw Yoke	1
J4255B	Three Jaw Yoke	1
J4205B	Slotted Crossarm, 2-Way/3-Way	1
J4056-6	Reversible Jaw, 6" Reach	3
J4056-4	Reversible Jaw, 4" Reach	3
J4056-2	Inside Jaw, 2" Reach	2
J4056PN	Jaw Pivot Pin	3
J4256S	Inside Hook Jaw	1
J4205S	Forcing Screw	1
J4022T	Standard Detachable Tip	1
J4028	Cap Screw, 3/8"-16 UNC x 3"	3
J4005C	Cap Screw, 3/8"-24 UNF x 3"	3
J4205E	Cap Screw, 3/8"-16 UNC x 4"	3
J4055H	5 lbs Slide Hammer	1
J4275R	Short Slide Rod, 12-3/4" Long	1
J4277B	Rear Axle Flange Foot	1
J4280	Set Puller Blind Bearing	1
J4331	Gear and Bearing Separator	1
J4951PB	Blow-Molded Case	1
Weight (lbs): 27.68		



Weight (lbs): 27.68

6 TON GENERAL PULLER SET

Product #: J4289B

• Makes 12 of the most commonly used pullers: Internal, External and Slide hammer.

Contents	Description	QTY
J4260R	T-Handle Slide Rod, 24" Long	1
J4260H	2-1/2 lbs Slide Hammer	1
J4250N	Reversible Adjusting Nut	1
J4250B	Two Jaw Yoke	1
J4255B	Three Jaw Yoke	1
J4205B	Slotted Crossarm, 2-Way/3-Way	1
J4056-6	Reversible Jaw, 6" Reach	3
J4056-4	Reversible Jaw, 4" Reach	3
J4056-2	Inside Jaw, 2" Reach	2
J4056PN	Jaw Pivot Pin	3
J4256S	Inside Hook Jaw	1
J4205S	Forcing Screw	1
J4022T	Standard Detachable Tip	1
J4028	Cap Screw, 3/8"-16 UNC x 3"	3
J4005C	Cap Screw, 3/8"-24 UNF x 3"	3
J4205E	Cap Screw, 3/8"-16 UNC x 4"	3
J4951PB	Blow-Molded Case	1
Weight (lbs): 17.34		



824

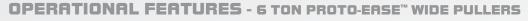
6 TON WIDE PULLER SET

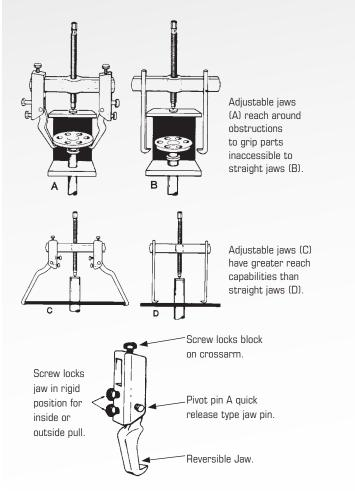
Product #: J4291B

- Designed for pulling machine parts up to 8" in diameter with reach depths to over 7".
- Makes over 12 different adjustable and straight jaw pullers.

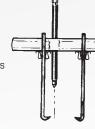
Contents	Description	Qty.
J4205S	Forcing Screw	1
J4022T	Standard Detachable Tip	1
J4208CA	2-Way/3-Way Crossarm, 7" Long	1
J4027	Narrow Jaw	3
J4026A	Dual-Reach Jaws	3
J4021S	Spring Clip	3
J4211BA	Adjustable Jaw Block Assembly	3
J4206SC	Slotted Crossarm, 2-Way	1
J4028	Cap Screw, 3/8"-16 UNC x 3"	2
J4332	Bearing Separator, 4-3/8" Capacity	1
J4055H	5 lbs Slide Hammer	1
J4260R	T-Handles Rod, 24" Long	1
J4952PB	Blow-Molded Case	1
J4952PB Weight (lbs): 2		1





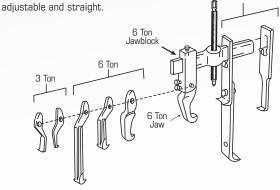


Jaws slide into place along crossarm and may be positioned at unequal distances from the forcing screw for unusual pulling applications.



6 Ton Straight Jaws

The 6 ton wide puller shown below accepts all 3 ton and 6 ton jaws—



NOTE: Tonnage ratings do not apply when: 1) using jaw blocks with lock screws facing inboard (see drawing C above), 2) jaw angle exceeds 7° or 3) lighter adjustable jaws are used in heavier jaw blocks.

10 TON PROTO-ERSE[™] WIDE PULLER SET Product #: J4292B

- > Required for large parts with heavy press-fits.
- > Reaches to over 12" and spread of 11"
- > Makes over 10 different adjustable and straight jaw pullers.

Contents	Description	Qty.	
J4225S	Forcing Screw	1	
J4012T	Standard Tip	1	
J4226CA	2-Way Crossarm, 11" Long	1	
J4227CA	3-Way Crossarm, 11" Long	1	
J4231A	Adjustable Jaw Block Assembly	3	
J4016A	Dual Reach Jaw	3	
J4018	Cap Screw Jaw	3	
J4017	Long Narrow Jaw	3	
J4011S	Spring Clip	3	
J4333	Bearing Separator	1	
J4953PB	Blow-Molded Case	1	
Weight (lbs): 39.00			



PROTO-EASE[™] BEARING SEPARATOR SET

Product #: J4390B

- Removes gears and bearings too close to another surface for a puller jaw grip, or where the pulled out part must be protected.
- > Case provides space for step plates and assorted accessories.

Contents	Description	Qty.	
J4330	Gear and Bearing Separator, 1-13/16" Capacity	1	
J4331	Gear and Bearing Separator, 2-13/32" Capacity	1	
J4332	Gear and Bearing Separator, 4-3/8" Capacity	1	
J4333A	Gear and Bearing Separator, 6" Capacity	1	
J4333R	Threaded Rod, 3/4"-16 UNF, 10" Long	2	
J4955PB	Blow-Molded Case	1	
Woight (lbc): 5	7 50		

Weight (lbs): 27.50



10 TON PROTO-EASE[™] PRESS-N-PULL[™] SET

Product #: J4293B

- > Presses parts into place without hydraulics.
- > Functions as many different pullers either by itself or in combination with other Proto® Pullers.


Contents	Description	Qty.
J4012T	Standard Tip	1
J4229LS	Lock Screw, 7/16"-14 UNC x 3/4"	3
J4235AA	Adapter, 3/4"-12 Female x 5/8" Male Acme	1
J4235CN	Coupling Nut, 3/4"-12 Acme	1
J4235S	Forcing Screw	1
J4235UA	Adapter, 3/4"-12 Female Acme x 5/8" 18 UNF Male	1
J4236CA	2-Way Crossarm	1
J4236N	Forcing Nut	1
J4236W	Thrust Washer	1
J4237CA	3-Way Crossarm	1
J4239SB	Slideblock	3
J4240-08F	Adapter, 5/8" x 1/2" Female	3
J4240-08M	Adapter, 5/8" x 1/2" Male	3
J4240-12F	Adapter, 5/8" x 3/4" Female	3
J4240-12M	Adapter, 5/8" x 3/4" Male	3
J4240-14F	Adapter, 5/8" x 7/8" Female	3
J4240-14M	Adapter, 5/8" x 7/8" Male	3
J4240L	Medium Leg	3
J4240SL	Short Leg	3
J4333	Bearing Separator	1
J4954PB	Blow-Molded Case	1
Weight (lbs): 43	3.00	





PROTO-EASE[™] GENERAL PULLER SET Product #: J4245

Includes components to assemble a wide variety of 3 ton, 6 ton, 10 ton, slide hammer and threaded part pullers.



Contents	Description	Qty.	Contents	Description	Qty.
J4005C	Cap Screw, 3/8"-24 UNF x 3"	3	J4206CA	2-Way Crossarm	1
J4011S	Spring Clip	3	J4208CA	2-Way/3-Way Crossarm	1
J4016A	Dual-Reach Jaws	1	J4227CA	3-Way Crossarm, 11" Long	1
J4017	Long Narrow Jaw	1	J4234	10 Ton 2-Way Straight Jaw Puller Set	1
J4018	Cap Screw Jaw	1	J4252	6 Ton 2-Way/3-Way Cone Puller Set	1
J4021S	Jaw Spring Clip	3	J4256S	Inside-Hook Jaw	1
J4026A	Dual Reach Jaw	З	J4260H	2-1/2 lbs Slide Hammer	1
J4027	Narrow Jaw	3	J4260R	T-Handle Slide Rod, 24" Long	1
J4040	Step Plate Adapter Set	1	J4280	Set Puller Blind Bearing	1
J4056-2	Inside Jaw, 2" Reach	2	J4331	Gear and Bearing Separator, 2-13/32" Capacity	1
J4205B	Slotted Crossarm 2-Way/3-Way	1	J4332	Gear and Bearing Separator, 4-3/8" Capacity	1
J4205E	Cap Screw, 3/8"-16 UNC x 4"	3	Weight (lbs	b): 46.13	!

PROTO-EASE[™] MASTER PULLER SET

Product #: J4235A

- > Covers most maintenance operations using standard pullers.
- > Contains components necessary to assemble all full-interchange system pullers except Proto® Press-N-Pull[™] Pullers.



Contents	Description	Qty.
J4205B	Slotted Crossarm, 2-Way/3-Way	1
J4022T	Standard Detachable Tip	1
J4205S	Forcing Screw	1
J4005C	Cap Screw, 3/8"-24 UNF x 3"	3
J4205E	Cap Screw, 3/8"-16 UNC x 4"	3
J4028	Cap Screw, 3/8"-16 UNC x 3"	3
J4206SC	Slotted Crossarm, 2-Way	1
J4250B	2 Jaw Yoke	1
J4255B	3 Jaw Yoke	1
J4056-2	Inside Jaw, 2" Reach	3
J4056-4	Reversible Jaw, 4" Reach	3
J4056-6	Reversible Jaw, 6" Reach	3
J4250N	Reversible Adjusting Nut	1
J4056PN	Jaw Pivot Pin	3
J4260H	2-1/2 lbs Slide Hammer	1
J4260R	T-Handle Slide Rod, 24" Long	1
J4055H	5 lbs Slide Hammer	1
J4275R	Short Slide Rod	1
J4277B	Rear Axle Flange Foot	1
J4256S	Inside Hook Jaw	1
J4280	Set Puller Blind Bearing	1

Contents	Description	Qty.
J4211BA	Adjustable Jaw Block Assembly	3
J4026A	Dual-Reach Jaw	3
J4027	Narrow Jaw	3
J4208CA	2-Way/3-Way Crossarm	1
J4231A	Adjustable Jaw Block Assembly	3
J4012T	Standard Tip	1
J4225S	Forcing Screw	1
J4226CA	2-Way Crossarm, 11" Long	1
J4227CA	3-Way Crossarm, 11" Long	1
J4016A	Dual-Reach Jaw	3
J4017	Long Narrow Jaw	3
J4018	Cap Screw Jaw	3
J4021S	Spring Clip	3
J4011S	Spring Clip	3
J4331	Bearing Separator, 2-13/32" Capacity	1
J4333A	Bearing Separator, 6" Capacity	1
J4040	Step Plate Adapter Set	1
J4040-12	Step Plate, 2-1/8" Bore	1
J4040-13	Step Plate, 2-1/4" Bore	1
J4040-14	Step Plate, 2-3/8" Bore	1

Weight (lbs): 73.00

PROTO-EASE[™] MASTER PULLER SET (WITH BOX)

Product #: J4235B

- > Covers most maintenance operations using standard pullers.
- > Contains components necessary to assemble all full-interchange system pullers except Proto® Press-N-Pull[™] Pullers.





Contents	Description	Qty.	Contents	Description	Qty.
J4205B	Slotted Crossarm, 2-Way/3-Way	1	J4026A	Dual-Reach Jaw	3
J4022T	Standard Detachable Tip	1	J4027	Narrow Jaw	З
J4205S	Forcing Screw	1	J4208CA	2-Way/3-Way Crossarm	1
J4005C	Cap Screw, 3/8"-24 UNF x 3"	З	J4231A	Adjustable Jaw Block Assembly	З
J4205E	Cap Screw, 3/8"-16 UNC x 4"	3	J4012T	Standard Tip	1
J4028	Cap Screw, 3/8"-16 UNC x 3"	3	J4225S	Forcing Screw	1
J4206SC	Slotted Crossarm, 2-Way	1	J4226CA	2-Way Crossarm, 11" Long	1
J4250B	2 Jaw Yoke	1	J4227CA	3-Way Crossarm, 11" Long	1
J4255B	3 Jaw Yoke	1	J4016A	Dual-Reach Jaw	З
J4056-2	Inside Jaw, 2" Reach	З	J4017	Long Narrow Jaw	3
J4056-4	Reversible Jaw, 4" Reach	3	J4018	Cap Screw Jaw	3
J4056-6	Reversible Jaw, 6" Reach	3	J4021S	Spring Clip	3
J4250N	Reversible Adjusting Nut	1	J4011S	Spring Clip	3
J4056PN	Jaw Pivot Pin	3	J4331	Bearing Separator, 2-13/32" Capacity	1
J4260H	2-1/2 lbs Slide Hammer	1	J4333A	Bearing Separator, 6" Capacity	1
J4260R	T-Handle Slide Rod, 24" Long	1	J4040	Step Plate Adapter Set	1
J4055H	5 lbs Slide Hammer	1	J4040-12	Step Plate, 2-1/8" Bore	1
J4275R	Short Slide Rod	1	J4040-13	Step Plate, 2-1/4" Bore	1
J4277B	Rear Axle Flange Foot	1	J4040-14	Step Plate, 2-3/8" Bore	1
J4256S	Inside Hook Jaw	1	J9969R	Steel Storage Box	1
J4280	Set Puller Blind Bearing	1	Weight (lbs): 9	33.00	
J4211BA	Adjustable Jaw Block Assembly	3	-		

Country of origin accurate at time of printing, consult www.protoindustrial.com for updated information.

CONE PULLERS & SETS

Product #: J4250

> Reach: 4"- Spread: 5".

Contents	Description	Qty.
J4022T	Standard Detachable Tip	1
J4056-4	Reversible Jaw, 4" Reach	2
J4056PN	Jaw Pivot Pin	2
J4205S	Forcing Screw	1
J4250B	2 Jaw Yoke	1
J4250N	Reversible Adjusting Nut	1
Weight (lbs): 2	.43	

6 TON 2-WAY CONE PULLER SET

6 TON 2-WAY CONE PULLER SET

Product #: J4251

▶ Reach: 4" and 6" – Spread: 5" and 7".

Contents	Description	Qty.
J4022T	Standard Detachable Tip	1
J4056-4	Reversible Jaw, 4" Reach	2
J4056-6	Reversible Jaw, 6" Reach	2
J4056PN	Jaw Pivot Pin	2
J4205S	Forcing Screw	1
J4250B	2 Jaw Yoke	1
J4250N	Reversible Adjusting Nut	1
Weight (lbs): 2.96		



6 TON PROTO-EASE[™] 2-WAY/3-WAY CONE PULLER SET

Product #: J4252

> Reach: 4" and 6" – Spread: 5" and 7".

Contents	Description	Qty.
J4022T	Standard Detachable Tip	1
J4056-4	Reversible Jaw, 4" Reach	3
J4056-6	Reversible Jaw, 6" Reach	3
J4056PN	Pivot Pin	3
J4205S	Forcing Screw	1
J4250B	2 Jaw Yoke	1
J4255B	3 Jaw Yoke	1
J4250N	Reversible Adjusting Nut	1
Weight (lbs): 4.12		

Weight (lbs): 4.12



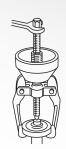
OPERATIONAL FEATURES - 6 TON PROTO-EASE[™] CONE PULLERS



Forcing screws should be easy to turn—and most are—when the load is fairly light. But tough pulling jobs are a different story. Most screws tighten up when the going gets rough, resulting in far less output than you apply.

Why? Because there's frictional resistance. The thread and threaded hole are fighting each other all the way. Not with Proto[®]! We've got Acme threads to increase your muscle power. Acme is the thread with a long-lasting reputation for easy turning and smooth-as-silk performance.

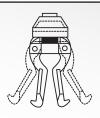
Since the adjusting cone threads on the cross block and not onto the forcing screw, it is isolated from the torque of the screw. This means there's no unwanted jaw tightening. Go ahead—turn down the screw. Apply all the pressure you need. You won't change the set of the jaws. You can hold onto a gear, bushing or sleeve with unheard of precision and maximum control. No more stretching, scoring or crushing. Unwanted tightening is a thing of the past.



Reversing jaws from an external pull (A) to an internal pull (B) used to be a problem. It was tedious and took time. No more! Now Proto[®] threads the cone on the cross block. A few turns and it's off. Flip it and a few turns puts it on again. Reversing the jaws is even faster. Pop the pivot pins out, turn the jaws

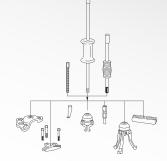
and pop the pins in again. The screw? It stays put. You're ready to pull.

4 Jaws are configured to cam smoothly within the adjusting cone resulting in smoother jaw action and wider jaw spread.



Switching from a forcing screw to a slide hammer used to be a problem. You had to unscrew the forcing screw from BOTH cross block and adjusting cone and this caused you to lose the set of your jaws. Then you had to "hook-up" all over again. No more! Out comes the screw and in goes the slide rod. You've got a slide hammer puller. The adjusting cone? It stays put...on the cross block.

So we bound the state of the



Country of origin accurate at time of printing, consult www.protoindustrial.com for updated information

6 TON PROTO-EASE[™] 3-WAY CONE PULLER SET

Product #: J4255

> Reach: 4" – Spread: 5".

Contents	Description	Qty.
J4022T	Standard Detachable Tip	1
J4056-4	Reversible Jaw, 4" Reach	3
J4056PN	Pivot Pin	3
J4205S	Forcing Screw	1
J4255B	3 Jaw Yoke	1
J4250N	Reversible Adjusting Nut	1
Weight (lbs): 2	.59	



6 TON 3-WAY CONE PULLER

Product #: J4257

> Reach: 6" - Spread: 7".

Contents	Description	Qty.
J4022T	Standard Detachable Tip	1
J4056-6	Reversible Jaw, 6" Reach	3
J4056PN	Jaw Pivot Pin	3
J4205S	Forcing Screw	1
J4255B	3 Jaw Yoke	1
J4250N	Reversible Adjusting Nut	1
Weight (lbs): 2.	50	

Weight (lbs): 2.50



6 TON PROTO-EASE[™] 2-WAY/3-WAY ADJUSTABLE JAW PULLER

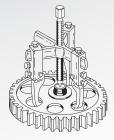
Product #: J4217

> Reach: 4-1/2" - Spread: 8".

Contents	Description	Qty.
J4022T	Standard Detachable Tip	1
J4056PN	Pivot Pin	3
J4205S	Forcing Screw	1
J4208CA	2-Way/3-Way Crossarm	1
J4209JB	Jaw Block	3
J4209LS	Lock Screw	9
J4210RJ	Reversible Jaw, 4-1/2" Reach	3
Weight (lbs): 6.25		



TYPICAL APPLICATIONS - NO. J4217 PROTO-ERSE[™] 6 TON PROTO-ERSE[™] 2-WAY/3-WAY ADJUSTABLE JAW PULLER



Puller is used to pull a gear off a hub. Gear has holes positioned close to the hub so medium size pullers can get a grip without damaging the case-hardened gear teeth. To avoid damage, when pulling gears in particular, a 3-way puller is generally preferred to a 2-way puller.



Puller is used to remove the pilot bearing from a transmission output shaft (adjustable jaws are shown used as straight jaws since no angle-of-grip adjustment is required). Each adjustable jaw block assembly slides along the crossarm for positioning—just as straight jaws, but with an important difference: Lock screw on top of jaw blocks secures each jaw assembly for a safe, slip-resistant grip.

6 TON PROTO-EASE[™] 2-WAY STRAIGHT JAW PULLER

Product #: J4212SJB

▶ Reach: 2" and 4" – Spread: 6".

Contents	Description	Qty.
J4021S	Standard Spring Clip	2
J4022T	Standard Detachable Tip	1
J4026A	Dual Reach Jaw	2
J4027	Narrow Jaw	2
J4205S	Forcing Screw	1
J4206CA	2-Way Crossarm	1
J4029R	Steel Storage Box	1
Weight (lbs): 4.87		



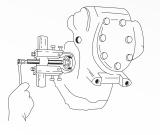
6 TON JAW BLOCK ASSEMBLY

Product #: J4211BA

Contents	Description	Qty.	
J4056PN	Jaw Pivot Pin	1	
J4209JB	Jaw Block	1	
J4209LS	Lock Screw	3	
J4210RJ	Reversible Jaw, 4-1/2" Reach	1	
Weight (lbs): 1.37			

The bearing housing of this air conditioning compressor has been removed,
exposing to view the crankshaft bearing, a part that frequently requires replacement—often
calling for additional compressor disassembly to remove. Further disassembly can be avoided,
however, with a pair of jaws strong enough, yet slim enough to slip between the bearing
and compressor walls. The 6 ton puller is equipped with No. J4210SJ short jaws, specially
shaped for minimum clearance pulling situations like this. Although rated at a maximum of
3 tons, these jaws are best used with a 6 ton puller assembly, as shown. In extremely limited
access situations, these jaws can be inserted sideways, individually, then turned back to
standard pulling position before hook-up with sliding jaw blocks.

	S TITLE
1	TTT



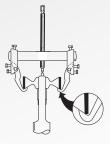


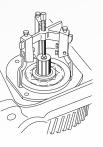
OPERATIONAL FEATURES — 10 TON PROTO-EASETH PULLERS



Proto-Ease[™] No. J4233E 10 Ton 3-Way Adjustable Jaw Puller. Adapts easily to the job of pulling a cam from a shaft. Jaws are positioned asymmetrically on all three arms to accommodate the cam's irregular shape. Whether straight jaw or adjustable jaw, Proto-Ease[™] pullers mean maximum adaptability to any pulling situation.

A J4232E Adjustable Jaw Puller clears a bearing splitter bridge to grip the truck rear axle bearing behind it.





Proto-Ease[™] No. J4232E 10 Ton 2-Way Adjustable Jaw Puller, shown at left pulling a gear without actually touching or in any way damaging the case hardened outer face of the gear. The jaws are locked in place and will not contract or squeeze together as pressure is applied. Precision, damage free pulling requires precision jaw positioning. Proto-Ease[™] gives you that precision!

An Adjustable Jaw Puller can grip an object larger in diameter than the length of its crossarm. The trick is to reverse the jaw blocks so the lock screws face inboard. Doing this can add as much as 27° more jaw spread for external pulls—30° more for internal pulls, with a corresponding reduction in load capacity. (See note below).

NOTE: Tonnage ratings do not apply when: 1) using jaw blocks with lock screws facing inboard (see above illustration), 2) jaw angle exceeds 7° or 3) lighter adjustable jaws are used in heavier jaw blocks.

10 TON PROTO-EASE[™] 3-WAY ADJUSTABLE JAW PULLER

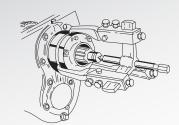
Product #: J4233E

▶ Reach: 5" – Spread: 12".

Contents	Description	Qty.
J4012T	Standard Tip	1
J4056PN	Pivot Pin	3
J4225S	Forcing Screw	1
J4227CA	3-Way Crossarm, 11" Long	1
J4229JB	Jaw Block	3
J4229LS	Lock Screw, 7/16"-14 UNC x 3/4"	9
J4230RJ	Adjustable Reversible Jaw	3
J4019	Steel Storage Box	1
Weight (lbs): 10.68		



Country of origin accurate at time of printing, consult www.protoindustrial.com for updated information.



Puller is used to remove a truck input shaft's entire bearing retainer assembly. Three heavy-duty adjustable jaws (No. J4230RJ) grip assembly behind the front bearing cap while the 10 ton forcing screw bears down on the input shaft. A step plate adapter, No. J4040-2, is placed between the forcing screw tip and the input shaft to prevent damage to shaft and screw tip.


10 TON PROTO-EASE[™] 2-WAY ADJUSTABLE JAW PULLER

Product #: J4232E

Reach: 5" – Spread: 12".

Contents	Description	Qty.
J4012T	Standard Tip	1
J4056PN	Pivot Pin	2
J4225S	Forcing Screw	1
J4226CA	2-Way Crossarm, 11" Long	1
J4229JB	Jaw Block	2
J4229LS	Lock Screw, 7/16"-14 UNC x 3/4"	6
J4230RJ	Adjustable Reversible Jaw	2

Weight (lbs): 7.81



Puller is used with a separator to remove a truck countershaft's rear bearing. Notice separator is positioned so bearing rests on flat side of plates, while gear beneath nests within plate concavity. Note too, how heavy-duty 10 ton adjustable jaws (No. J4230RJ) "cradle" the separator's threaded rods for maximum gripping surface. No. J4229JB jaw blocks must be positioned at the ends of the crossarm to produce this "cradling" effect.

10 TON JAW BLOCK ASSEMBLY

Product #: J4231A

Contents	Description	Qty.
J4056PN	Jaw Pivot Pin	1
J4209JB	Jaw Block	1
J4209LS	Lock Screw	3
J4210RJ	Reversible Jaw, 4-1/2" Reach	1
Weight (lbs): 2		

10 TON 2-WAY STRAIGHT JAW PULLER SET

Product #: J4234

> Reach: 2-15/16", 4-11/16" and 7-1/8" (18" with jaws bolted together) - Spread: 10".

Description	Qty.
Spring Clip	2
Detachable Tip	1
Dual Reach Jaw	2
Long Narrow Jaw	2
Cap Screw Jaw	2
Forcing Screw	1
2-Way Crossarm, 11" Long	1
	Spring Clip Detachable Tip Dual Reach Jaw Long Narrow Jaw Cap Screw Jaw Forcing Screw

Weight (lbs): 11.50









PULLERS

10 TON 2-WAY STRAIGHT JAW PULLER SET

Product #: J4238

Reach: 2-15/16", 4-11/16" and 7-1/8" (18" with jaws bolted together) – Spread: 10".

Contents	Description	Qty.
J4011S	Spring Clip	2
J4012T	Detachable Tip	1
J4016A	Dual Reach Jaw	2
J4018	Cap Screw Jaw	2
J4225S	Forcing Screw	1
J4226CA	2-Way Crossarm, 11" Long	1
Maight (lba)	70 0	



Weight (lbs): 8.37

10 TON 2-WAY STRAIGHT JAW PULLER SET

Product #: J4232

> Reach: 4-11/16" and 7-1/8" - Spread: 10".

Contents	Description	Qty.
J4011S	Spring Clip	3
J4012T	Detachable Tip	1
J4016A	Dual Reach Jaw	2
J4225S	Forcing Screw	1
J4226CA	2-Way Crossarm, 11" Long	1

Weight (lbs): 6.75



10 TON PROTO-EASE[™] 3-WAY STRAIGHT JAW PULLER

Product #: J4233SJ

> Reach: 4-11/16" and 7-1/8" - Spread: 10".

Contents	Description	Qty.
J4011S	Spring Clip	3
J4012T	Standard Tip	1
J4016A	Dual Reach Jaw	3
J4225S	Forcing Screw	1
J4227CA	3-Way Crossarm, 11" Long	1
J4019R	Steel Storage Box	1
Weight (lbs): 9	9.00	





10 TON PROTO-EASE[™] 2-WAY STRAIGHT JAW PULLER SET

Product #: J4234B

Reach: 2-15/16", 4-11/16" and 7-1/8" (18" with jaws bolted together) – Spread: 10".

Contents	Description	Qty.		
J4011S	Spring Clip	2		
J4012T	Standard Tip	1		
J4016A	Dual Reach Jaw	2		
J4017	Long Narrow Jaw	2		
J4018	Cap Screw Jaw	2		
J4225S	Forcing Screw	1		
J4226CA	2-Way Crossarm, 11" Long	1		
J4019R	Steel Storage Box	1		
Weight (lbs): 15.37				



10 TON PROTO-EASE[™] 2-WAY STRAIGHT JAW PULLER SET

Product #: J4232SJ

Reach: 4-11/16" and 7-1/8" (12" with jaws bolted together) – Spread: 10".

Contents	Description	Qty.
J4011S	Spring Clip	2
J4012T	Standard Tip	1
J4015	Short Jaw	2
J4016A	Dual Reach Jaw	2
J4225S	Forcing Screw	1
J4226CA	2-Way Crossarm, 11" Long	1



Weight (lbs): 8.68

NOTE: Puller removes a gear with two sets of straight jaws, bolted together for extra reach. Set comes with two sets of jaws — Jaw No. J4015 has a 4-11/16" reach and No. J4016A has a 7-1/8" reach. Bolted together they easily clear the 8" long gear shaft.

10 TON PRESS-N-PULL[™] 3-LEG PULLER SET

Product #: J4293SP-STK

Reach: 22" – Spread: 11".

Contents	Description	Qty.
J4012T	Standard Tip	1
J4229LS	Lock Screw, 7/16"-14 UNC x 3/4"	3
J4236CA	2-Way Crossarm	1
J4237CA	3-Way Crossarm	1
J4235S	Forcing Screw	1
J4235AA	Adapter, 3/4"-12 Female x 5/8" Male Acme	1
J4235UA	Adapter, 3/4"-12 Female Acme x 5/8" 18 UNF Male	1
J4235CN	Coupling Nut, 3/4"-12 Acme	1
J4236N	Forcing Nut	1
J4236W	Thrust Washer	1
J4239SB	Slideblock	3
J4240SL	Short Leg	3
J4240L	Medium Leg	3
J4240P	Leg Pressure Pad	3
J4240-08F	Adapter, 5/8" x 1/2" Female	3
J4240-08M	Adapter, 5/8" x 1/2" Male	3
J4240-12F	Adapter, 5/8" x 3/4" Female	3
J4240-12M	Adapter, 5/8" x 3/4" Male	3
J4240-14F	Adapter, 5/8" x 7/8" Female	3
J4240-14M	Adapter, 5/8" x 7/8" Male	3
J4332	Bearing Separator, 4-3/8" Capacity	1
Weight (lbs): 35.2	24	



10 TON PRESS-N-PULL[™] 2-LEG PULLER

Product #: J4242

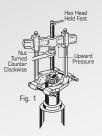
> Reach: 14" – Spread: 11".

Contents	Description	Qty.		
J4012T	Standard Tip	1		
J4229LS	Lock Screw, 7/16"-14 UNC x 3/4"	2		
J4235S	Forcing Screw	1		
J4236CA	2-Way Crossarm	1		
J4236N	Forcing Nut	1		
J4236W	Thrust Washer	1		
J4239SB	Slideblock	2		
J4240L	Medium Leg	2		
J4240P	Leg Pressure Pad	2		
Weight (lbs): 9.18				



Country of origin accurate at time of printing, consult www.protoindustrial.com for updated information.

OPERATIONAL FEATURES — 10 TON PRESS-N-PULL[™] PULLERS



No. J4235AA

No. J4225S 3/4" Hexagonal

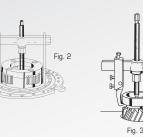
No. J4235CN

Coupling / Nut 1/2" Hexagonal No. J4235S P-N-P 12" Screw (A) No. J42355

14235CN

Nut → 🕅

(R)



With Press-N-Pull[™] Pullers the forcing screw is not turned, as with a regular puller. Instead, the forcing screw's hex head is held fast, while the forcing nut is turned counterclockwise, forcing the smooth bored crossarm up. With it comes the object being pulled, in this case a bearing, gripped by a separator (Fig. 1). Since Press-N-Pull[™] Pullers smooth bored crossarms accept regular jaws, whether straight jaws (Fig. 2) or adjustable jaws (Fig. 3), every Press-N-Pull[™] puller can double as a regular puller. It's like having two pullers in one.

No. J4235AA

Male Acme Thread Screw Adapter Permits Press-N-Pull[™] forcing screw hook up with an Acme threaded 6 ton puller— in this case, with a 6 ton No. J4250.

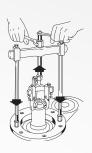
No. J4235UA

A Second Screw Adapter, has 5/8"-18 UNF male thread for Press-N-Pull™ forcing screw hook up with all three female adapters plus all three male adapters, used to hook up with internally and externally threaded shafts.

No. J4235CN

Forcing Screw Coupling Nut—has 3/4"-12 Acme thread—same as 10 ton forcing screws. Couples 10 ton 10" forcing screw with Press-N-Pull[™] 12" screw (A). Also joins two 10 ton Press-N-Pull[™] 12" screws for maximum forcing screw extension (B).

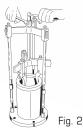
TYPICAL APPLICATIONS — 10 TON PRESS-N-PULL[™] PULLERS



Medium duty 6 ton adjustable jaws are used here to pull an output shaft from the rear of a transmission case. Jaws are arranged for an external pull—tips facing in. Press-N-Pull[™] 2-way crossarm is unthreaded, so forcing screw rises straight up—without revolving—when nut on top of crossarm is turned down.



To remove a cross bearing cup a Proto-Ease™ Press-N-Pull™ 3-way puller is hooked up to a 6 ton 3-way puller with 6" jaws (Fig. 1). Since it's an internal pull, jaws are reversed—tips out. A J4235AA screw adapter joins the forcing screw to the 6 ton crossarm. Three J4240-08F leg adapters connect medium legs to short legs for necessary clearance. Pressure pads protect short leg ends.



Heavy-duty 10 ton adjustable jaws are also reversed in Fig. 2 for an internal pull—tips out—to pull the sleeve from an industrial cylinder. Jaws belong to No. J4233E 10 ton 3-way puller—which threads directly onto the Press-N-Pull[™] forcing screw. No need for a screw adapter—both are threaded 3/4"-12 Acme.



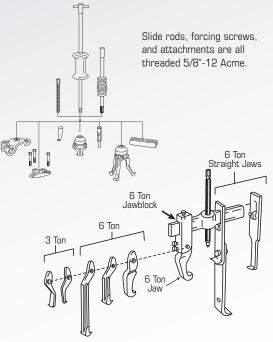
This pressed-in transmission output shaft has a threaded end to hook up with, but the Press-N-Pull™ forcing screw requires two adapters to accomplish this. First, a J4235UA male screw adapter is attached to the forcing screw. To this is added a J4240-14F female adapter with internal thread (7/8"-14 UNF) to mate up with the output shaft's threaded end. Since the forcing screw travels straight up—without revolving—there's no danger of accidental unthreading—also no unnecessary rotational resistance during pulling.



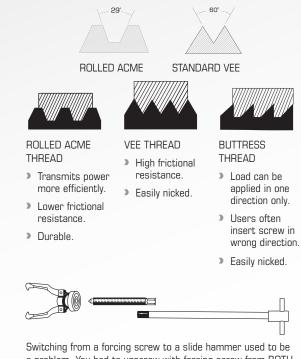
Since both of these Press-N-Pull[™] 2-way pullers have forcing nuts and washers positioned beneath the crossarm, downward pressure will be exerted on the screw while upward pressure will pull at the legs—which must be screwed into threaded holes or onto threaded studs by means of leg adapters. Puller A is pressing an output shaft forward, legs equipped with male leg adapters. Puller B is pressing a driveshaft out of a gearbox, legs equipped with female leg adapters.

OPERATIONAL FEATURES — 6 TON PROTO-EASE[™] SLIDE HAMMER PULLERS

Both long and short slide rods mate up with all 6 ton components. They're all threaded alike.

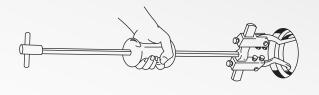


ROLLED ACME VS VEE AND BUTTRESS THREADS A smaller flank angle requires less torque.



a problem. You had to unscrew with forcing screw from BOTH cross block and adjusting cone and this caused you to lose the set of your jaws. Then you had to "hook-up" all over again. No more! Out comes the screw and in goes the slide rod. You've got a slide hammer puller. The adjusting cone? It stays put...on the cross block.

TYPICAL APPLICATIONS — 6 TON PROTO-EASETH SLIDE HAMMER PULLERS



A 6 ton slide rod with 5 lbs hammer is threaded into a 6 ton 2-way adjustable puller to "shock" a bearing cup out. The jaw blocks are reversed for greater jaw spread.

The same puller is used to "shock-out" an oil seal from its housing. Here, both jaw blocks are positioned in the conventional pulling position—lock-screws outboard, while the jaws remain reversed, tips out.

Country of origin accurate at time of printing, consult www.protoindustrial.com for updated information.

10-WAY PROTO-EASE[™] ADVANTAGE SLIDE HAMMER PULLER SET

Product #: J5040

Description	Qty.
Hex Jam Nut (5/16"-24)	3
Hex Jam Nut (5/8"-18)	1
Hex Head Cap Screw (5/16"-24)	3
Puller Head	1
Adjusting Cone	1
Forcing Screw	1
2-Way Crossarm	1
Pulling Hook	1
Pulling Adapter-Machine	1
Pilot Bearing Puller Jaw	3
5 lbs Slide Hammer	1
Puller Arm	1
Medium Puller Jaw	3
Long Puller Jaw	3
Self Tapping Screw	1
Adapter For Adjustable Jaw Wrench	1
Retainer	1
Shank and Tee Bar Assembly	1
Sleeve (5/8"-18)	1
Forcing Screw	1
Front Hub Remover	1
Blow-Molded Case	1
Weight (lbs): 25.00	

> Slide hammer puller set packaged in a convenient plastic blow-molded carrying/storage case.



REVERSIBLE JAW SLIDE HAMMER PULLER

Product #: J5049

- Versatile puller which will accomplish many pulling jobs involving gears, bearings, outer races, grease retainers, oil seals, etc.
- > Either two or three puller jaws may be used to handle "inside" pulling jobs such as bearing cups and outer racers, as well as regular "outside" pulling jobs.
- > The 5 lbs slide hammer can be removed and used independently.
- > Overall Length: 27".

	2-Jaw S	Jaw Spread 3-Jaw Spread					
Ins	ide	Out	side	Ins	ide	01	utside
Min.	Max.	Min.	Max.	Min.	Max.	Min.	Max.
1-1/4"	3-1/2"	1"	4-1/2"	1-1/2"	4-1/4"	1-1/2"	4-1/2"
Weight	(lbs): 11.(00					

6 TON PROTO-EASE[™] 2-WAY PILOT BEARING/SMALL BUSHING PULLER

Product #: J4275

Contents	Description	Qty.
J4056-2*	Inside Jaw, 2" Reach	2
J4056PN	Pivot Pin	2
J4250B	2-Jaw Yoke	1
J4250N	Reversible Adjusting Nut	1
J4260H	2-1/2 lbs Slide Hammer	1
J4275R	Short Slide Rod	1
*Jaw capacity: 3 tons	Weight (lbs): 5.18	

Reach: 2" – Spread: 5/8" to 2-1/2" inside.



BEARING SEPARATOR COMBO PACK

Product #: J5041

- > This combo pack contains four of the most requested bearing separators plus a pulley pulling attachment.
- > A rugged organizer case is included, enabling you to keep the tools together for instant use.

Description	Qty.
Bearing Separators:	
1/4" Min 15/16" Max. Spread	1
1/8" Min 2" Max. Spread	1
1/2" Min 4-5/8" Max. Spread	1
1/2" Min 9" Max. Spread	1
Pulley pulling attachment with a 1-3/4" Min 5-7/8" Max. Spread	1
Blow-Molded Case	1
Weight (lbs): 30.50	<u>=</u>




PROTO-EASE[™] GEAR AND BEARING SEPARATOR

Product #: J4330

Capacity: 1-13/16".

Contents	Description	Qty.	
J4330N	Hex Nut, 5/16"-24 UNF	2	
J4330P	Separator Plate, Size #0	2	
J4330R	Cap Screw, 5/16"-24 UNF x 3"	2	



Weight (lbs): 0.07

PROTO-EASE[™] GEAR AND BEARING SEPARATOR

Product #: J4331

> Capacity: 2-13/32".

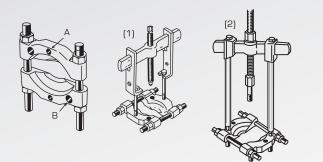
Contents	Description	Qty.	
J4331N	Hex Nut, 7/16"-20 UNF	2	
J4331P	Separator Plate, Size #1	2	
J4331R	Cap Screw, 7/16"-20 UNF x 4-1/2"	2	
Weight (lbs): 1	.48		





OPERATIONAL FEATURES AND TYPICAL APPLICATIONS

PROTO-ERSE[™] GEAR AND BEARING SEPARATORS



No. J4332 has two sets of drilled holes. One set (A) directly apart, has 1/2"-13 UNC thread, to accept common 1/2" cap screws easily gripped with No. J4018 cap screw jaws (1). A second set (B), diagonally apart, has 5/8"-18 UNF threaded holes to accept Press-N-Pull[™] leg ends (2).



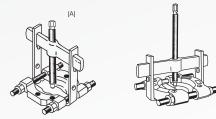
Proto-Ease[™] No. J4330 separator with No. J4214 6 ton slotted crossarm puller—used to remove an electric motor commutator. The smallest of separators (size #0) has diagonally positioned threaded holes to accommodate size 5/16"-18 UNC cap screws—(Not included in the J4214 set).



Proto-Ease[™] No. J4333 separator with No. J4232E 10 ton adjustable jaw puller—used to remove the rear bearing from an output shaft. Thin, tapered separator edges fit behind bearings when space is too limited for puller jaws.



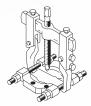
Proto-Ease[™] No. J4333 separator with No. J4242 Press-N-Pull[™] Puller—used to remove the rear bearing from an auxiliary countershaft. Separator plate threaded holes, and Press-N-Pull[™] leg ends are threaded alike with 5/8"-18 UNF. Hooks up fast for a positive, safe, non-slip grip.



No. J4332 has two sets of drilled holes. One set (A) directly apart, has 1/2"-13 UNC thread, to accept common 1/2" cap screws—easily gripped with No. J4018 cap screw jaws (1). A second set (B), diagonally apart, has 5/8"-18 UNF threaded holes to accept Press-N-Pull[™] leg ends (2).



The larger separator, No. J4333 has 4-corner symmetrical jacking holes for 5/8"-18 cap screws. Permits separator action where space does not allow for puller accessories.



Adjustable jaws also grip separators directly —mid-point on the threaded rods. For positive grip, jaws may be angled, tips inboard, and locked in place, so as to "cradle" the rods.



Proto-Ease[™] No. J4333A separator and Press-N-Pull[™] 2-way puller with medium and short legs. Used to press the pinion shaft out of a differential housing. Separator's extra long 13" threaded rods permit maximum separator plate spread—sufficient to straddle the differential housing and match the spread of Press-N-Pull[™] slideblocks, extended to their maximum width along the crossarm.



Proto-Ease[™] No. J4332 separator mounted on a shop forcing press, beneath a hydraulic press ram. Used to remove the bearing from a rear axle. Ram forces axle down through the separator opening, freeing the bearing. To protect the bearing and the gear beneath it, the separator is placed so the bearing rests on the flat side of the separator plates.

Proto-Ease[™] No. J4214 6 ton slotted crossarm puller is used at top left to pull a

PROTO-EASE[™] CAP SCREW PULLERS

gear from a crankshaft. Since both 3/8"-16x3" cap screws are threaded directly into the gear being pulled, the gear will pull off when the forcing screw's pressure is applied to the shaft. At bottom left, the same puller's cap screws are anchored on either side of an object being pushed out—in this case, a countershaft, pressed towards the rear, until it frees the front bearing.

PROTO-EASE[™] GEAR AND BEARING SEPARATOR

Product #: J4332

Capacity: 4-3/8".

Contents	Description	Qty.
J4332N	Hex Nut, 5/8"-18 UNF	4
J4332P	Separator Plate, Size #2	2
J4332R	Threaded Rod, 5/8"-18 UNF	2
Weight (lbs):	5.57	



PROTO-EASE[™] GEAR AND BEARING SEPARATOR

Product #: J4333

Capacity: 6".

Contents	Description	Qty.	
J4333N	Hex Nut, 3/4"-16 UNF	4	
J4333P	Separator Plate, Size #3	2	
J4333R	Threaded Rod, 3/4"-16 UNF x 10"	2	
Weight (lbs):	11.75		

Weight (lbs): 11.75



PROTO-EASE[™] GEAR AND BEARING SEPARATOR

Product #: J4333A

Capacity: 6".

Contents	Description	Qty.	
J4333N	Hex Nut, 3/4"-16 UNF	4	
J4333P	Separator Plate, Size #3	2	
J4333AR	Threaded Rod, 3/4"-16 UNF x 13"	2	
Weight (lbs): 1	12.50		



Country of origin accurate at time of printing, consult www.protoindustrial.com for updated information.



STEP PLATE ADAPTERS

6 TON 2-WAY THREADED PART PULLER

Product #: J4214

- > Slotted crossarm puller used to remove a universal joint flange.
- > Span 1-1/4" to 6-1/4" Bolt Size: 3/8"-16 UNC x 3".

Contents	Description	Qty.	
J4022TS	Small Detachable Tip	1	
J4022T	Standard Detachable Tip	1	
J4205S	Forcing Screw	1	
J4206SC	Slotted Crossarm 2-Way	1	
J4028	Cap Screw, 3/8"-16 UNC x 3"	2	
Weight (lbs): 1.	93		

Weight (lbs): 1.93



11 PIECE STEP PLATE ADAPTER SET

Product #: J4040

- Includes Nos. J4040-1 thru J4040-11.
- Overall diameter 1" to 2-7/8".
- > For bore diameter 3/4" to 2".
- Lower Step 3/4" to 2-3/8".
- > Weight (lbs): 3.00



PULLER STEP PLATE ADAPTERS

- > Provides forcing screw base for hollow shaft applications 3/4" to 2-3/8" bore.
- > Protects bearings that are being pressed in shafts that are not center drilled.

Product #	Small Diameter (in)	Large Diameter (in)
J4040-1	3/4	1
J4040-2	7/8	1-1/8
J4040-3	1	1-1/4
J4040-4	1-1/8	1-3/8
J4040-5	1-1/4	1-5/8
J4040-6	1-3/8	1-3/4
J4040-7	1-1/2	1-7/8
J4040-8	1-5/8	2
J4040-9	1-3/4	2-1/8
J4040-10	1-7/8	2-3/8
J4040-11	2	2-1/2
J4040-12	2-1/8	2-5/8
J4040-13	2-1/4	2-3/4
J4040-14	2-3/8	2-7/8



2-JAW ADJUSTABLE GEAR PULLER, REVERSIBLE JAWS

Product #	Maximum Spread (in)	Maximum Reach (in)	Forcing Screw Length (in)	Thread	Rating
J4033	4	3-1/4	4-7/8	3/8"-24	2 Ton
Weight (lbs)	: 1.00				

2 OR 3-JAW ADJUSTABLE GEAR PULLER, REVERSIBLE JAWS



Product #	Maximum Spread (in)	Maximum Reach (in)	Forcing Screw Length (in)	Thread	Rating
J4034	4-3/4	3-1/4	4-7/8	3/8"-24	2 Ton
Mojabt (lbc)	. 1 / 2				

Weight (lbs): 1.43

2-JAW ADJUSTABLE GEAR PULLER, REVERSIBLE JAWS

Product #	Maximum Spread (in)	Maximum Reach (in)	Forcing Screw Length (in)	Thread	Rating
J4035	6	5-1/2	7	9/16"-20	5 Ton
Weight (lbs)	: 2.57				



2 OR 3-JAW ADJUSTABLE GEAR PULLER, REVERSIBLE JAWS

Product #	Maximum Spread (in)	Maximum Reach (in)	Forcing Screw Length (in)	Thread	Rating
J4036	7	5-1/2	7	9/16"-20	5 Ton
Weight (lbs)): 4.01				



JAW PULLERS

2-JAW ADJUSTABLE GEAR PULLER

	Maximum	Maximum	Forcing Screw		
Product #	Spread (in)	Reach (in)	Length (in)	Thread	Rating
J4037	9-1/2	8-3/4	9	11/16"-18	7 Ton
Weight (lbs): 5.26					

2 OR 3-JAW ADJUSTABLE GEAR PULLER

Forcing Screw

Length (in)

9

Thread

11/16"-18

Rating

7 Ton

BATTERY CABLE AND SMALL BEARING PULLER

- > Uses toggle-type action to grip onto all standard post battery terminals.
- > Pulls small bearings and gears with 1" reach and spread.

Maximum

Reach (in)

8-3/4

Maximum

Spread (in)

11

Product #

J4038

Product #	Weight (lbs)		
J4041	0.65		

3 JAW GEAR PULLER, 7" - REVERSIBLE

Product #	Maximum Spread (in)	Maximum Reach (in)	Forcing Screw Length (in)	Thread	Rating
J4046	7	3-1/4	7	9/16"-20	5 Ton
Weight (lbs): 3.36					









3 JAW GEAR PULLER, 10" - REVERSIBLE

Product #	Maximum Spread (in)	Maximum Reach (in)	Forcing Screw Length (in)	Thread	Rating
J4047	10-1/2	5	9	11/16"-18	7 Ton
Weight (lbs)	: 6.68				



PULLEY PULLER

- For removing single and two-groove pulleys from alternators and power steering pumps.
- > Two position yoke permits pulling bearings on both standard and heavy-duty alternators.

Product #	Weight (lbs)
J4053	2.10



CLOSE QUARTERS PILOT BEARING PULLER

- Designed to pull flywheel pilot bearings with inside diameters 1/2" to 1-1/2".
- Removes bearings and bushings from starters, generators, magnetos and small electric motors.

•	
Product #	Weight (lbs)
J4059	2.30
	



Country of origin accurate at time of printing, consult www.protoindustrial.com for updated information.





Product #	Description	Reach (in) (A)
J4056-2*	Inside Jaw, 2" Reach	1-11/16
J4056-4	Reversible Jaw, 4" Reach	3-3/4
J4056-6	Reversible Jaw, 6" Reach	6-1/16
* 3 Ton		



YOKE



Product #	Description	Length (in) (A)	Height (in) (C)	Height (in) (D)	Internal Thread	External Thread
J4250B	2-Jaw Yoke	11/32	2	3/4	5/8"-12 Acme	7/8"-14 UNF
J4255B	3-Jaw Yoke	11/32	2	3/4	5/8"-12 Acme	7/8"-14 UNF

CAP SCREW

Product #	Description	Thread	Overall Length (in)
J4205E	Cap Screw	3/8"-16 UNC x 4"	4
J4028	Cap Screw	3/8"-16 UNC x 3"	3
J4005C	Cap Screw	3/8"-24 UNF x 3"	3
Weight (lbs)): 2.19		



PIVOT PIN - PULLER REPLACEMENT PART

Product #	Description	Pin Diameter (in)	Overall Length (in)
J4056PN	Jaw Pivot Pin	5/16	1-11/32
NOT	E: J4056PN is also a	•==	



SLIDEBLOCK

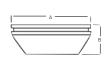
Product #

J4239SB	Slideblock	2-25/32	1-19/64	1-7/32	1-21/32

Length (in) (A)

REVERSIBLE ADJUSTING NUT

Description



Width (in) (B)



Depth (in) (C)

Internal Height (in) (D)

Product #	Description	Overall Diameter (in) (A)	Height (in) (B)	Thread
J4250N	Reversible Adjusting Nut	2-1/2	1-3/32	7/8"-14 UNF

SLOTTED CROSSARM (2-WAY & 3-WAY)

Product #					
	Description	Length (in) (A)	Finger Length (in) (B)	Finger Internal Width (in) (C)	Finger External Width (in) (D)
J4205B	Slotted Crossarm (2-Way/3-Way)	5"	1-7/8"	25/64"	1-1/16"

SLOTTED CROSSARM THREADED 5/8" - 12 ACME



→ |← C

Product #	Description	Length (in) (A)	Width (in) (B)	Slot Width (in) (C)	Slot Depth (in) (D)
J4206SC	Slotted Crossarm Threaded 5/8"-12 Acme	6-3/4	1 Sq.	3/8	2-25/32



SLIDE HAMMER





Product #	Description	Height (in) (A)	Outside Diameter (in) (B)	Hole Diameter (in) (C)
J4260H	2-1/2 lbs Slide Hammer	4	2	5/8
J4055H	5 lbs Slide Hammer	5-5/16	3-1/4	5/8
		00,10		0,0

T-HANDLE SLIDE RODS

-HANDLE SI	LIDE RODS				
Product #	Description	Length (in) (A)	Thread Length (in) (B)	Shaft Diameter (in)	Thread
J4260R	Slide Rod	24	22	9/16	5/8"-12 Acme
J4275R	Short Slide Rod	12-3/4	10-3/4	9/16	5/8"-12 Acme

FORCING SCREW

> Used with No. J4280S.



Product #	Description	Length (in) (A)	Thread Length (in) (B)	Hex (in)	Thread	Тір
J4205S	Forcing Screw	6-1/4	5-5/8	9/16	5/8"-12	Drilled for Replacement Tips J4022T and J4022TS
J4225S	Forcing Screw	10-1/4	9-1/4	3/4	3/4"-12	J4012T
J4235S	Forcing Screw	12	11-1/16	1/2	3/4"-12	J4012T

REAR AXLE FLANGE FOOT





Product #	Description	Length (in) (A)	Width (in) (B)	Shaft Diameter (in)	Thread
J4277B	Rear Axle Flange Foot	6-3/4	4-5/8	5/8	5/8"-12

BLIND BEARING PULLER





Product #	Description	Length (in) (A)	Flange Size (in) (B)	Closed (in) (C)	Open (in) (C)
J4280B	Taper	3-1/8	_	_	_
	Collet	—	3/32	9/16" for 9/16" I.D.	49/64" for 11/16" I.D.

INSIDE HOOK JAW



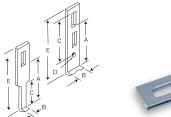
Product #	Description	Length (in) (A)	Tip Thickness (in) (B)	Internal Thread	Use With
J4256S	Inside Hook Jaw	2-7/8	3/32	5/8"-12 Acme	5/8" Hole (Min.)

SPRING CLIP

Product #	Description	Acme Thread
J4021S	Spring Clip	J4026A, J4027
J4011S	Spring Clip	J4015, J4017, J4018



JAWS





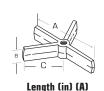
Product #	Description	Reach (in) (A)	Width (in) (B)	Jaw Length (in) (C)	Diameter (in) (D)	Length (in) (E)
J4026A	Dual Reach Jaw	4 and 2	1-1/4	4	25/64	6
J4027	Long Narrow Jaw	4	1/2	2-1/16	_	6

2-WAY CROSSARM THREADED 5/8" - 12 ACME



Product #	Description	Length (in) (A)	Height (in) (B)	Radius (in) (C)	Rating
J4206CA	2-Way Crossarm Threaded 5/8"—12 Acme	7	1-15/64	3-1/2	6 Ton
J4226CA	2-Way Crossarm Threaded 3/4"—12 Acme	11	1-5-/8	5-1/2	10 Ton

2-WAY/3-WAY CROSSARM THREADED 5/8" - 12 ACME





Product #	Description	Length (in) (A)	Height (in) (B)	Leg Length (in) (C)
J4208CA	2-Way/3-Way Crossarm Threaded 5/8"—12 Acme	7	1-15/64	3-1/2

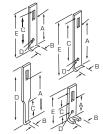
STANDARD TIP





Product #	Description	Taper	Shaft (in) (A)	Length (in) (B)	Use With Screws
J4012T	Standard Tip	60°	5/8	29/32	J4225S and J4235S

JAWS

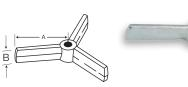




Product #	Description	Reach (in) (A)	Width (in) (B)	Length (in) (C)	Diameter (in) (D)	Overall Length (in) (E)
J4015	Short Jaw	4-11/16	1-1/2	5-1/8	25/64	7-9/16
J4016A	Dual Reach Jaw	7-1/8 and 4-11/16	1-1/2	7-3/8	25/64	10
J4017	Long Narrow Jaw	7-3/16	7/8	3-3/4	_	10
J4018	Cap Screw Jaw	2-15/16	1-1/2	3-9/16	25/64	5-7/8

3-WAY CROSSARM THREADED 3/4" - 12 ACME

Product #	Product # Description		Height (in) (B)
J4227CA	3-Way Crossarm Threaded 3/4" – 12 Acme	5-1/2	1-5/8



Product #	Description	Length (in) (A)	Reach (in) (B)			
J4230RJ	Adjustable Reversible Jaw	3-5/8	2-3/4		0	
EGS						
Product #	Description	Length	 (in) (A)	Shaft Length (in) (B)	Thread (C)	Thread (D)
	Medium Leg		3/16	12-19/64	1/2"-20 UNF	5/8"-18 UNF

SEPARATOR THREADED RODS

Product #	Length (in) (A)	Thread	For Separator
J4332R	8-1/2	5/8"-18 UNF	J4332
J4333R	10	3/4"-16 UNF	J4333





CROSSARM

Product #	Description	Length (in) (A)	Use with Rod Size
J4001B	Crossarm	6-5/8	1" – 8 TPI





FORCING SCREW

F	Product #	Description	Hex Head (in)	Thread	Overall Length (in)	Detachable Tip
	J4012	Forcing Screw	3/4	3/4"-10	11-13/16	J4012T

NOTE: ALL PROTO-EASE[™] forcing screws are coated at the factory with the latest aerospace dry film lubricant designed to increase screw life, reduce wear and torque required for screw turning. It is recommended that a few drops of medium grade oil (SAE 30 or equivalent) be added to screw threads prior to every use. Screw threads must be kept clean at all times.